
EuroViewCommercial Windows and Doors





The EuroView is a commercial grade window and door system that utilizes all the benefits of PVC to satisfy the acoustic, thermal, security and structural requirements demanded by architects and building owners. Advanced German engineering combined with the latest US manufacturing makes the EuroView system among the highest performing in the market today.

Energy use is more critical now than ever. Unlike thermal conducting aluminum windows (that rely on a thermal break, which compromises the integrity of the aluminum frame and may be subject to dry shrinkage), PVC is a natural insulator.


VEKA's heavy gauge vinyl extrusions are designed with 5 internal chambers formed by vertical interior and exterior vinyl walls. Exterior walls are designed to meet impact and weathering performance while interior walls are added for structural integrity, weld strength at the corners, and "dead air" insulation performance. Properly used trapped air greatly increases the insulating properties of the frame and sash.

Aluminum windows use mechanical fasteners to join frame and sash corners. These connections are subject to racking and air/water leakage. Instead, PVC window systems use fully

fusion welded frame and sash corners. Cut at two complementing angles, the PVC pieces are slightly softened by heated welding plates. The pieces are joined under pressure and the material is allowed to cool. The result is a water tight joint that gains its superior strength from the entire cross section of the profile instead of only a few screw points. Strength tests conducted on these joints have shown that welded window systems have a superior strength over mechanically fastened sashes and frames. Ultimately, these methods combine for longer lasting and more dependable window and door systems.

The high thermal insulation value advantages of the EuroView can lead to cost savings and the reduction of energy use. Since these are ventilating units, the HVAC system is no longer the only means of providing air exchange thereby creating a healthier indoor environment. The EuroView's exceptional performance can help you score LEED points in the Energy & Atmosphere, Materials & Resources and Indoor Environmental Quality categories. Energy Star rated, AAMA and NFRC certified EuroView windows and doors conserve resources and preserve landmark buildings.















Tilt and Turn Window


The VEKA Tilt and Turn window is a dual functioning window designed to provide ventilation, security, emergency egress and easy cleaning from inside of the room. Featuring single handle operation simply turn the handle 90° and it swings in (this turn function may be key operated for safety) turn the handle 180° and it tilts in to a secure position at the top providing ventilation and security.

Sliding Window

The VEKA Sliding window is offered as a 2 lite configuration with fixed and operable sash combination and multi-point locking. The commercial grade sash smoothly operates with steel rollers gliding along a steel track.

Casement Window

Our European style casements use projection friction stays and espagnolette locking instead of crank handles. The windows hinged sash swings in or out providing greater ventilation than typical hungs or sliders. These casements can provide emergency egress if needed.





Awning and Hopper Window

The awning and hopper window styles are often selected for use in small spaces because they open completely allowing for positive ventilation. Awning windows are hinged at the top, opening out and are designed to circulate air while protecting the interior from light rain. Hopper windows are hinged at the bottom, opening in and are designed to offer ventilation and security. Awning windows are commonly used in combination with casement or fixed window units to add appeal aesthetics as well as ventilation while hoppers are generally used in ground level rooms providing ventilation and security.

Picture Window

Built with the Tilt and Turn frame our Picture windows are fixed units used singularly or mulled in groups with other non-operable units or in combination with casements, awnings or doors. Typically, picture windows are used where a focal point or maximum light admission is desired or as strip or ribbon windows as used in commercial construction.



Storefront

For storefront construction the EuroView Commercial Window and Door System is the prefect choice. EuroView windows can be configured as ribbon, window walls or punched openings. Low profile aluminum sill to satisfy ADA requirements, outswing and panic hardware are available. Working directly with architects, builders, contractors, developers and owners from the initial design phase to the end product results in facilities that meet and exceed the cost and performance demands.









This installation shows examples of

punched windows,

and window wall.

strip or ribbon windows

Powder coated butt style hinge.



Locking stainless steel hardware.

Swing, French and Tilt/Turn Doors

Single Swing, French and Tilt/Turn Doors are designed to have all the style, durability, weather resistance and security features of our windows. These doors come in a range of styles to complement the windows and overall look of your building project. You can specify either heavy duty butt style hinge for entry doors or tilt/turn hardware that matches perfectly with the look and function of our tilt/turn windows.









Fold and Slide Bi-Fold Door

The VEKA Fold and Slide door system offers contemporary style, effective design, excellent reliability, superior operating performance and smooth integration into any architectural style and space. These door systems are engineered using high quality PVC profiles with superior hinge and locking systems that are reliable, secure and weather resistant.

The expertly engineered glide rollers offer smooth and dependable performance. Choose from three to seven operating panels in various configurations and vinyl or aluminum sill. The door systems are available in a range of colors including white vinyl, wood grain laminates; such as mahogany, golden oak, walnut or marcore and a variety of other painted colors.









All folding sashes are moved to the side to form a slim package. All 3 to 7 sash units are equipped with an optional Tilt and Turn passage (in-swing or out-swing) door. In the secured tilt position, this sash offers additional possibility of ventilation.



Tilt and Slide Door

The Parallel Tilt and Slide door can be operated in three positions: closed, tilt and slide. By turning the handle 90°, the door automatically opens into a secured tilt position at the top making it ideal for ventilation. A further 90° downward twist of the handle and the door swings out at the bottom letting the door slide parallel to the side into a preferred opening position. Even a door or sash that weights up to 440 pounds can easily be operated with one hand.



With the multi-lock security concept specific security components protect the locking mechanism against forced entry, lifting and prying the sliding sash open is made extremely difficult.

The Parallel Tilt and Slide tilts into a secured position allowing for ventilation and security.

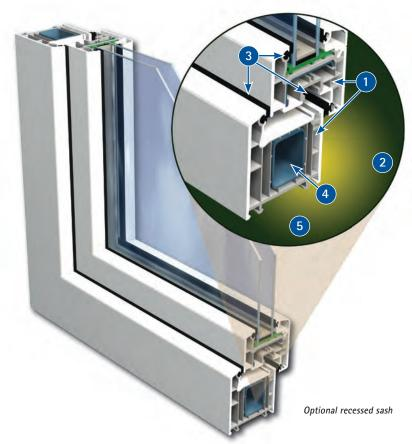
VEKA Commercial Window Matrix

COMMERCIAL WINDOW SIZE LIMITATIONS					
Configuration	Sash Profile	Mullion Info	Max. Area Ft ²	Max. Sash Width	Max. Sash Height
Awning			60" x 40"		
Casement			48" x 72"		
Fixed Window	White		69.8 Ft ²		
	Colored		64.5 Ft ²		
Fold & Slide	80 mm			35-7/16"	
	105 mm			35-7/16"	
	Maximum 6 sash per unit / Maximum outside frame width 157-1/2"				
French Casement	70 mm	113.013.0		23-5/8"	70-7/8"
	70 mm	113.013.3		27-1/2"	78-3/4"
	80 mm	113.013.0		23-5/8"	70-7/8"
	80 mm	113.013.3		31-1/2"	78-3/4"
	105 mm	113.013.0		27-1/2"	78-3/4"
	105 mm	113.013.3		31-1/2"	86-5/8"
French Swing Door	80 mm	113.013.0		23-5/8"	70-7/8"
	80 mm	113.013.3		31-1/2"	78-3/4"
	105 mm	113.013.0		27-1/2"	78-3/4"
	105 mm	113.013.3		31-1/2"	86-1/2"
	70 mm	113.013.0		23-5/8"	70-7/8"
	70 mm	113.013.3		27-1/2"	78-3/4"
Fuench Tile Tour	80 mm	113.013.0		23-5/8"	70-7/8"
French Tilt Turn	80 mm	113.013.3		31-1/2"	78-3/4"
	105 mm	113.013.0		27-1/2"	78-3/4"
	105 mm	113.013.3		31-1/2"	86-1/2"
	80 mm	113.013.0		23-5/8"	70-7/8"
French Tilt Turn	80 mm	113.013.3		31-1/2"	78-3/4"
Door	105 mm	113.013.0		27-1/2"	78-3/4"
	105 mm	113.013.3		31-1/2"	86-1/2"
Hopper			60" x 40"		
Parallel Tilt & Slide Door	80 mm White		26.9 Ft ²	55"	86-1/2"
	80 mm Colored		24.2 Ft ²	51"	86-1/2"
	105 mm		32.3 Ft ²	59"	94-1/2"
Swing Door	80 mm			31-1/2"	78-3/4"
	105 mm			35-1/2"	86-1/2"
Tilt Turn	70 mm		19.4 Ft ²	48"	95"
	80 mm White		24.2 Ft ²	55"	95"
	80 mm Colored		21.5 Ft ²	51"	95"
	105 mm		26.9 Ft ²	59"	95"
Tilt Turn Door	80 mm			31-1/2"	78-3/4"
	105 mm			35-1/2"	86-1/2"
Lift & Slide Door	100 mm White		69.8 Ft ²	118"	96-1/2"
	100 mm Colored		59.2 Ft ²	98-3/8"	96-1/2"

- Co-extruded substrate contains at least 40% recycled material which qualifies for up to 2 LEED points for building certification.
- High Thermal Insulation Values of up to R-Value 5 are achievable (depending on glazing) Triple glaze, Low E Argon, 1-1/2" IG U=0.20 reduces heating costs noticeably.
- 3 High-quality replaceable gaskets, are standard in an neutral black and comprise the system of dual compression-seals that keeps the cold, draft and moisture outside.
- Galvanized Steel Reinforcing used according to VEKA's fabrication requirements, supports structural integrity 3 times that of aluminum.
- 5 Chamber Profile with a basic overall depth of 70 mm (2-3/4"): is an ideal use of dead air's natural insulating characteristics.

U-Factor Ranges for Various Materials					
Frame Material	U-Factor				
Aluminum (no thermal break)	1.7-2.4				
Aluminum (thermal break)	0.6 - 1.3				
Aluminum Clad Wood/Reinforced PVC	0.4-0.6				
Wood and PVC	0.3-0.5				
Foam Filled PVC	0.2 - 0.4				

Beveled Multi-Chamberd Frame & Sash



Hardware Options



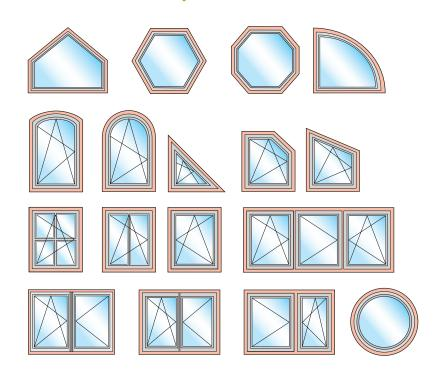
Smooth running, weather resistant high quality



Laminate Woodgrain and Colors



Architectural Shapes



Some typical fixed and operable EuroView window configurations. Availability is not limited to the examples shown here, consult your dealer for size and configuration availability.

Muntins and Simulated Divided Lite Grilles







(available as SDL)



Now, there's no need to reconsider the lustrous look of wood when you choose the convenience, long-life and low maintenance of modern foil technology. Choose the wood grain or color that best suits the character of your building, either to blend in with the style or even to make a statement in its own right. State-of-the-art foils mean the appearance and even the texture of beautiful natural woodgrains and colors can be made more lifelike than, ever while the bonded surface complements all the well-known and low maintenance benefits of PVC.

Add interest and drama to your project by utilizing custom architectural shapes. These fixed or operable units can be used alone or mulled to the standard configurations to create a wall of light or simply a focal point.

Whether you are working toward a sleek contemporary design or are striving to preserve historical accuracy, between the glass muntins and exterior mounted simulated divided lite grilles are available in a number of styles, colors and materials. Mullions and grids can also be used for example on the more efficient casement window to impart the look of a more traditional hung window.

EuroView PVC windows exhibit superior performance throughout their lifecycle and are an environmentally responsible choice as a building product. Through manufacture of vinyl resin, to the fabrication of PVC windows, to end of service life, including recycling and disposal, the environmental impact of PVC windows compares favorably with competitive materials.













100 Veka Drive Fombell, PA 16123 724-452-1000 800-654-5589

VEKA West 14250 Lear Boulevard Reno, NV 89506 775-972-4090

VEKA Canada 4794-94 Avenue Edmonton, AB T6B 2T3 780-440-3888

VEKA South 107 Metrocrest Way Terrell, TX 75160 972-551-2030

www.vekainc.com

